# LP IIO CH Prepress Technology Baler



#### The baler

- · Robust design with highest possible reliability.
- · User and service friendly.
- · Optimized bale size and big feed opening.
- Unique pressure control of friction channel by means of two heavy duty pulling cylinders.
- · All exposed zones in high-tensile steel.
- · Press chamber floor in 20 mm high-tensile steel.
- Exchangeable high-tensile steel plates in press chamber and friction channel (option).
- · Friction channel in compact design for reduced wastage.
- Main press top and bottom with cam design for better sealing.
- ${\boldsymbol{\cdot}}$  Main press rolling on four heavy-duty wheels guided on wear rails.
- · Main press with sturdy wear blocks on sides and top.
- · Heavy duty bearings for the pre-press shaft.
- Detection system of the pre-press position during operation to secure a safe interlock of inspection hatches and protection covers.

### The pre-press technology

- Ensures that the material always produces a constant counter pressure in the main press chamber.
- Up to 50 % lower energy consumption compared to a baler without prepress.
- No knives on the main ram, no risk for material jamming between knives and press plate.
- · All of the press force utilized for material compaction.
- Increased volume capacity of the machine; the number of prepressing operations may be determined depending on the material to be haled
- Guarantees an even density throughout the bale = square bales.
- · Makes it possible to bale big size material without using a shredder.
- · Makes it possible to bale most recyclables to dense, square bales.
- · Low service and maintenance costs.

### The hydraulics

- Main drive motors 2 x 45 kW (CH2) and 2 x 55 kW (CH4)
- · Oil level control system.
- Oil temperature transmitter oil temperature indicated on control panel screen.
- · Oil cooler.
- · Oil heater (optional).

#### The strapping

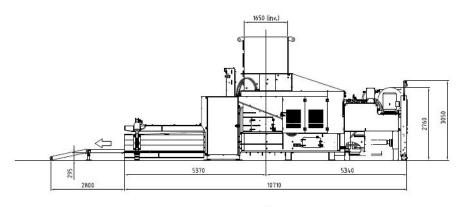
- · Strapping system with five vertical needles.
- Simple and reliable twisting unit with an eccentric drive, service friendly, easy access.
- The number of twistings and twisting force adjustable for an optimized relation between wire consumption and stability of the ready bale.
- · Very short pigtails (wire ends) no waste of wire.
- · Wire guiding system for big wire coils.
- An additional strapping unit with three horizontal wires for maximum bale weight when baling PET bottles and other expandable materials (option).

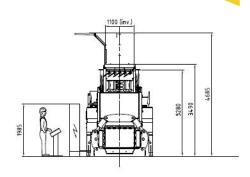
#### The control system

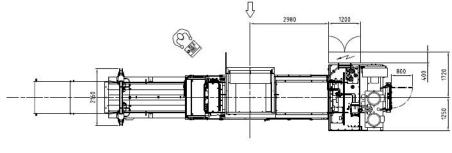
- PREMI 2.0 HMI Interface system with a fixed Internet connection for operation control and monitoring, presetting of 20 baling programmes.
- Easy operation with a I2" colour Touch Screen
- Quick couplings for quick and safe installation
- · A photocell system for baler and conveyor control

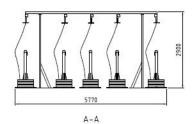
## LP IIO CH Dimensions


## **Presona**®











Subject to alterations / Anderungen vorbehalten

Technical Data		LP IIO CH2	LP IIO CH4
Theoretical volume capacity	m³/h	1170	1300
Max volume capacity	m³/h	500	600
Weight capacity*	t/h	12 - 25	14 - 32
Feed opening L x W	mm	1650 x 1100	1650 x 1100
Bale size H x W (Length variable)	mm	750 x II00	750 x II00
Bale weight	kg/m³	500 - 750	500 - 750
No. of vertical strapping wires		5	5
Press force pre-press	t	54	54
Press force main press	t	IIO	IIO
Specific pressure	N/cm²	132	132
Max oil pressure	Bar	270	270
Oil tank capacity	Litres	2000	2000
Electric motor	kW	2 x 45	2 x 55
Oil cooler	kW	1 x 3,0	1 x 3,0
Machine weight	t	~ 28	~ 28

SWEDEN

\* At a material pre-bale density of 30 - 100 Kg/m<sup>3</sup>

Performance rates and bale densities are subject to moisture, material pre-bale densities, feed rate and other variables when baling.

As part of our continuous product development, specifications are subject to change without notice.

For more information about our products, contact:

Manufacturers Repr. Middle East

